

# 19569+19571 CR1535-Z Zoom gear + WCR1535-F Focus Gear for Canon RF 15-35mm F/2.8L IS to use on WACP-2 with 21235

Instruction Manual

#### **FOREWORD**

Thank you for your purchase of a NAUTICAM product.

At NAUTICAM, we pride ourselves in the ability to recognize the requirements of professional as well as amateur underwater photographers and fulfill them through the innovative designs of our products. We strive to achieve a high level of user-friendliness by allowing stress-free installation and easy operation of all important functions of the camera.

Please read this manual carefully before using the product, this will maximize its performance as well as its lifetime.

#### **WARRANTY**

All NAUTICAM Products are warranted against any material and manufacturing defects for two years from the date of purchase for consumer use. This warranty only applies to products purchased from authorized NAUTICAM dealers and does not extend beyond the original retail purchaser.

To return your product for service, please contact your regional authorized service center(s). Please note that this warranty only applies when the product is purchased in the territory where the service center is located

NAUTICAM does not hold responsibility for damage, of any nature, to any equipment used with and/or placed within our products.

NAUTICAM accepts no liability for any loss of captured images or the inability to capture images even if it is due to the malfunctioning of our

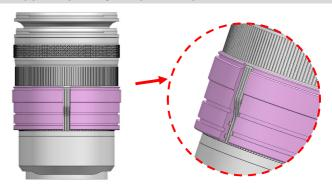
Unauthorized modifications and/or repairs of our products will automatically invalidate the warranty.

# **IDENTIFICATION OF PARTS**

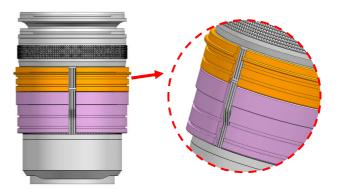


Spare Rubber grips

# MOUNTING THE GEAR ON A LENS




Insert the plastic C-ring for zoom as shown and place it over the




Insert the plastic C-ring for focus as shown and place it over the lens, then lock the focus c-ring as shown.



Insert the WCR1535-F Focus gear on the plastic C-ring for focus until it reaches the flange of the plastic C-ring.

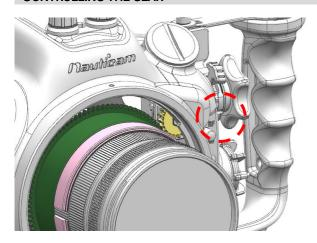


Insert the CR1535-Z Zoom gear on the plastic C-ring for zoom until it reaches the flange of the plastic C-ring.

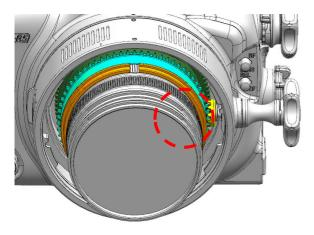


The tightness between the gears and the lens can be adjusted by removing or adding rubber grips on either sides of the plastic C-ring, spare rubber grips are included in the package.

### **CONTROLLING THE GEAR**



1. The CR1535-Z Zoom gear can be controlled by zoom/focus knob of the housing.



2. The WCR1535-F focus Gear can be controlled through the focus knob of #21235 N120 Extension Ring 35 with Focus Knob.

After mount the camera and lens gear into the housing and port, confirm that the knobs of housing and adaptor operate correctly.

#### **SPECIFICATIONS**

<b>19569</b> CR1535-Z ZOOM GEAR FOR CANON RF 15-35MM F/2.8L IS	
Dimensions(mm):	DIA102.0×23.5
Type:	Zoom gear
Compatible lens:	CANON RF 15-35MM F/2.8L IS

<b>19571</b> WCR1535-F FOCUS GEAR FOR CANON RF 15-35MM F/2.8L IS TO USE ON	
WACP-2 with 21235	
Dimensions(mm):	DIA100.7×13.7
Туре:	Focus gear
Compatible lens:	CANON RF 15-35MM F/2.8L IS
Compatible	21235 N120 Extension Ring 35 with
adaptor/extension ring:	Focus Knob.

Remark: Nauticam supports only e-manuals. Please download corresponding product manuals on  $\underline{\text{Nauticam.com}}$  website, or contact us for e-manuals.